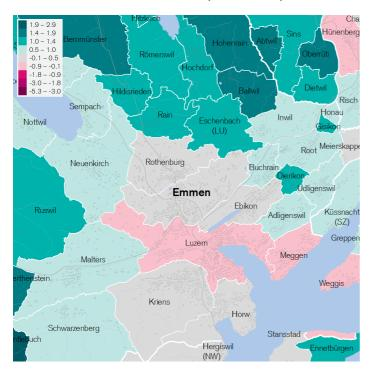
# Financial residential attractiveness CREDIT SUISS

Factsheet | Emmen (Edition 2021)



### Financial residential attractiveness (RDI indicator)



### Facts and figures

Canton	LU
District	Hochdorf
Population (2019)	31'043
Employment (2018)	13'098

#### Financial residential attractiveness

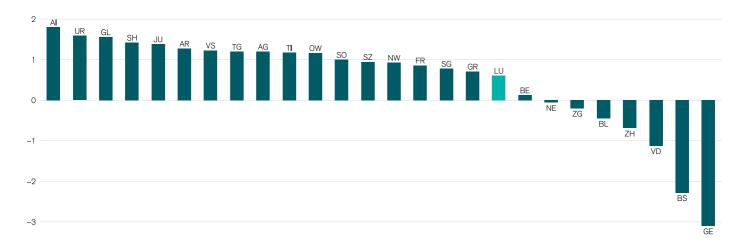
RDI indicator



#### Costs



### RDI indicator for all household types, synthetic indicator, CH = 0, 2021



### Informations

RDI indicator: standardized figure of the freely disposable income for a broad middle class (Swiss average = 0)

- + Income (employment, assets, occupational pensions, transfer payments)
- Mandatory charges (income and wealth taxes, social security contributions, pension contributions, health insurance premiums)
- Fixed costs (living costs, ancillary expenses, electricity costs)
- Commuting costs (partly tax-deductible)
- Childcare (daycare costs, partly tax-deductible)
- = Freely disposable income

#### Contact

Credit Suisse

Policy & Thematic Economics

sectorsregions.swisseconomics@credit-suisse.com

### Further information: credit-suisse.com/rdi

Study «Financial residential attractiveness:

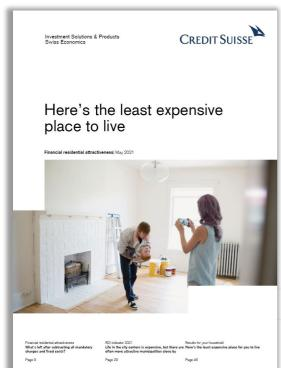
Here's the least expensive place to live» (2021)

Details of sources are indicated in the study.

### Financial residential attractiveness

Factsheet | Emmen (Edition 2021)



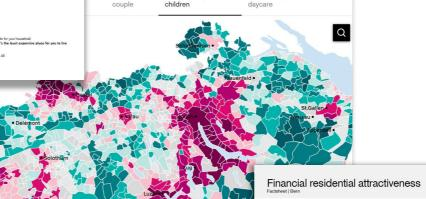


### Credit Suisse study on the financial residential attractiveness of Swiss municipalities and cantons

The cost of living varies from one part of Switzerland to another. Credit Suisse economists have calculated the total disposable income – i.e. the amount of household income left over for discretionary spending or saving after deducting all mandatory expenses and fixed costs – of more than 120,000 sample households across every municipality in Switzerland.

### Dynamic web tool: credit-suisse.com/rdi

In addition to the study, you can also find a web tool at credit-suisse.com/rdi that shows the most important results of the study using interactive maps. Alongside the financial residential attractiveness, information is also available on the factors that determine the assessment, first and foremost mandatory charges, fixed costs, commuting costs, and the cost of external childcare.



## Detailed factsheets for each municipality and the major city districts for Credit Suisse clients

What about the financial residential attractiveness of my municipality? Where would my family have more money left after a move? Credit Suisse's factsheets provide six pages of information on freely disposable income for singles, married couples (without children), retired couples, families (with two children) and families (with two children in daycare). For each household type, three different sample households are shown, corresponding to lower, middle and higher incomes, respectively.

### Here's the least expensive place for you to live

Finally, Credit Suisse clients can also order a personalized analysis tailored to their household in the best possible way.

### This is how you can order Credit Suisse's factsheets:

Please contact your relationship manager at Credit Suisse to order detailed factsheets on selected municipalities in the desired language (German, French, Italian or English).

### Financial residential attractiveness

Factsheet | Emmen (Edition 2021)



### **Important Information**

The information provided herein constitutes marketing material. It is not investment advice or otherwise based on a consideration of the personal circumstances of the addressee nor is it the result of objective or independent research. The information provided herein is not legally binding and it does not constitute an offer or invitation to enter into any type of financial transaction.

The information provided herein was produced by Credit Suisse Group AG and/or its affiliates (hereafter "CS") with the greatest of care and to the best of its knowledge and belief.

The information and views expressed herein are those of CS at the time of writing and are subject to change at any time without notice. They are derived from sources believed to be reliable.

CS provides no guarantee with regard to the content and completeness of the information and where legally possible does not accept any liability for losses that might arise from making use of the information. If nothing is indicated to the contrary, all figures are unaudited. The information provided herein is for the exclusive use of the recipient.

Neither this information nor any copy thereof may be sent, taken into or distributed in the United States or to any U. S. person (within the meaning of Regulation S under the US Securities Act of 1933, as amended).

It may not be reproduced, either in part or in full, without the written permission of CS.

Copyright © 2021 Credit Suisse Group AG and/or its affiliates. All rights reserved.

